Comparing and Contrasting Texts

Risus commodo viveri maecenas accumsan la vel facilisis, suspendiss ubsices gravida. Risus twinklimodo viverra maec



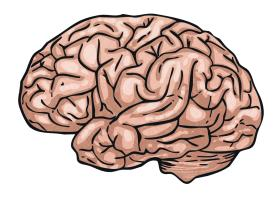
Comparing and Contrasting Texts

An effective way to learn and understand different ideas is to compare and contrast them.

To compare means to find similarities.

To contrast means to find differences.

This helps our brains make sense of the information presented.






Why is comparing and contrasting helpful? When have you compared and contrasted two texts or two items?

Reading and Taking Notes

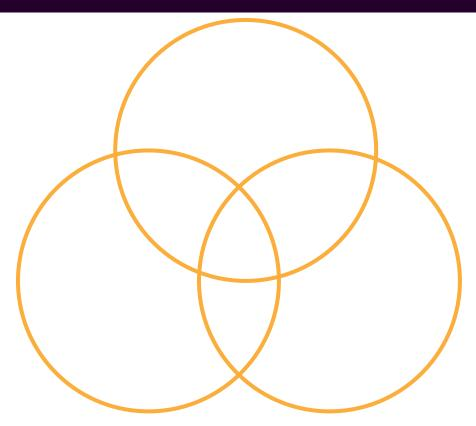
When you read two or more texts that you want to compare and contrast, take notes on the details found in each.

A helpful method for taking notes is to use a Venn diagram.



Venn Diagrams

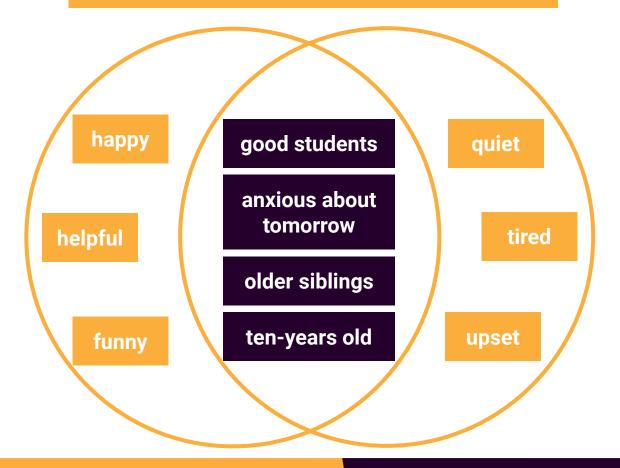
If you are comparing and contrasting three sources, a three-way Venn diagram can help you organize your information. For instance, you may need to compare and contrast three different characters in a story.





Turn and Talk

Explain the different areas in this Venn diagram and what they represent:



Compare Signal Words

As you write about two texts and identify similarities, these words will be helpful to include:

also	
	similarly
as well as	
	the same as
both	
	too
in addition	
	likewise




What compare signal words can you remember?

Contrast Signal Words

As you write about two texts and identify differences, these words will be helpful to include:

although	
	differ
even though	
	however
in contrast	
	unlike
on the other hand	



What contrast signal words can you remember?

ces gravida. Risus twinkl modo viverra maec endisse ultrices gravida. Risus modo viverra accumsan

