

\*There are templates for questions 1-13 at the end of this exercise

Question 1:

(a) Complete the table of values for  $y = x^2$ 

×	-2	-1	0	1	2
У		1			4

(b) On the grid, draw the graph of  $y = x^2$  for the values of x from -2 to 2

Question 2:

(a) Complete the table of values for  $y = x^2 + 3$ 

×	-2	-1	0	1	2
У	7		3	4	

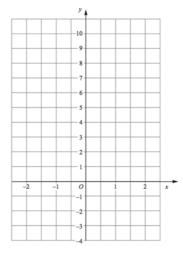
(b) On the grid, draw the graph of  $y = x^2 + 3$  for the values of x from -2 to 2

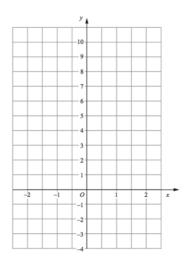
#### Question 3:

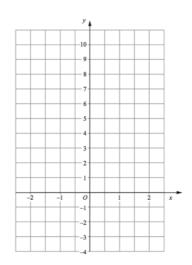
(a) Complete the table of values for  $y = x^2 - 2$ 

×	-2	-1	0	1	2
Y					

(b) On the grid, draw the graph of  $y = x^2 - 2$  for the values of x from -2 to 2









Question 4:

(a) Complete the table of values for  $y = x^2 + x$ 

×	-2	-1	0	1	2	3
У	2			2		12

(b) On the grid, draw the graph of  $y = x^2 + x$  for the values of x from -2 to 3

Question 5:

(a) Complete the table of values for  $y = x^2 - 2x$ 

×	-2	-1	0	1	2	3
У		3			0	

(b) On the grid, draw the graph of  $y = x^2 - 2x$  for the values of x from -2 to 3

Question 6:

(a) Complete the table of values for  $y = x^2 + x - 4$ 

;	×	-2	-1	0	1	2	3
	Y						

(b) On the grid, draw the graph of  $y = x^2 + x - 4$  for the values of x from -2 to 3

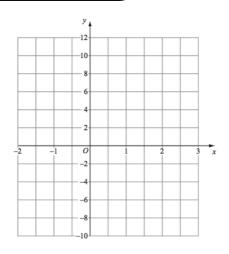
Question 7:

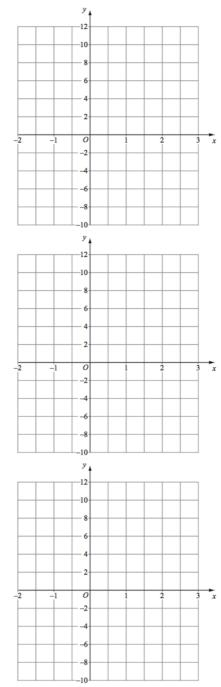
(a) Complete the table of values for  $y = x^2 - 3x + 2$ 

×	-2	-1	0	1	2	3
У	12				0	

(b) On the grid, draw the graph of  $y = x^2 - 3x + 2$  for the values of x from -2 to 3

© CORBETTMATHS 2018







Question 8:

(a) Complete the table of values for  $y = x^2 - x - 5$ 

;	×	-3	-2	-1	0	1	2	3
	/							

(b) On the grid, draw the graph of  $y = x^2 - x - 5$  for the values of x from -3 to 3

Question 9:

(a) Complete the table of values for  $y = x^2 + 3x - 6$ 

;	×	-2	-1	0	1	2	3
	<b>y</b>						

(b) On the grid, draw the graph of  $y = x^2 + 3x - 6$  for the values of x from -2 to 3

Question 10:

(a) Complete the table of values for  $y = 2x^2$ 

×	-2	-1	0	1	2
У					

(b) On the grid, draw the graph of  $y = 2x^2$  for the values of x from -2 to 2

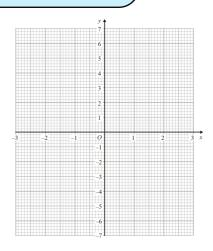
Question 11:

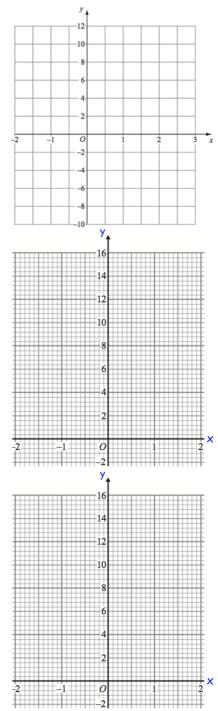
(a) Complete the table of values for  $y = 3x^2$ 

×	-2	-1	0	1	2
У					

(b) On the grid, draw the graph of  $y = 3x^2$  for the values of x from -2 to 2

© CORBETTMATHS 2018







Question 12:

(a) Complete the table of values for  $y = 2x^2 - x - 3$ 

×	-2	-1	0	1	2	3
Y						

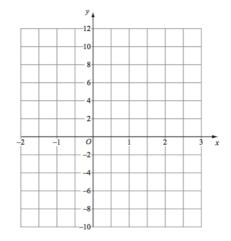
(b) On the grid, draw the graph of  $y = 2x^2 - x - 3$  for the values of x from -2 to 3

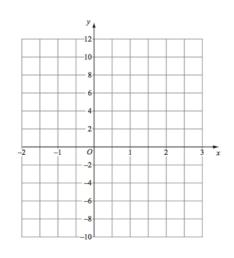
Question 13:

(a) Complete the table of values for  $y = 8 - x^2$ 

×	-2	-1	0	1	2	3
У						


(b) On the grid, draw the graph of  $y = 8 - x^2$  for the values of x from -2 to 3





Question 14: Draw the following graphs for the values of x from -3 to 3 Use suitable grids for each.

- (a)  $y = x^2 + 4x 10$
- (b)  $y = x^2 5x + 1$
- (c)  $y = \frac{1}{2}x^2$
- (d)  $y = 2x^2 3x + 1$
- (e)  $y = 2x x^2$
- (f)  $y = -x^2 + 2x 3$





Apply

\*There are templates for questions 1 at the end of this exercise

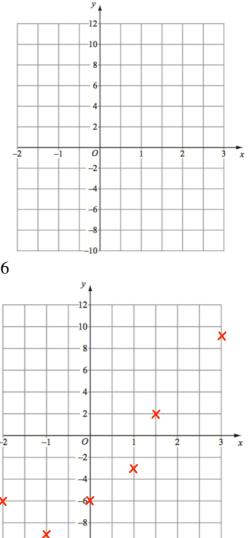
Question 1:

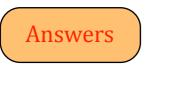
- (a) Complete a table of values for y = (x 1)(x 2) for the values of x from -2 to 3
- (b) Complete a table of values for y = (3 x)(x + 1)for the values of x from -2 to 3
- (c) Draw both graphs on the grid for the values of x from -2 to 3

Question 2: Max is drawing the graph of  $y = x^2 + 2x - 6$ 

×	-2	-1	0	1	2	3
У	-6	-9	-6	-3	2	9

- (a) Can you spot any mistakes?
- (b) Draw a correct graph for  $y = x^2 + 2x 6$

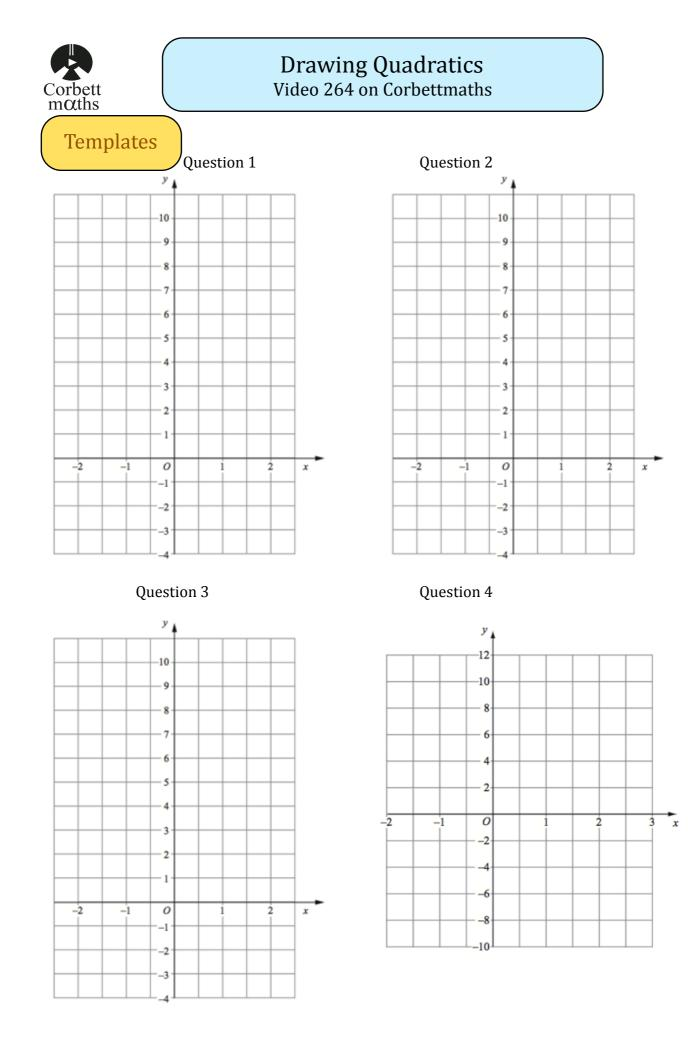


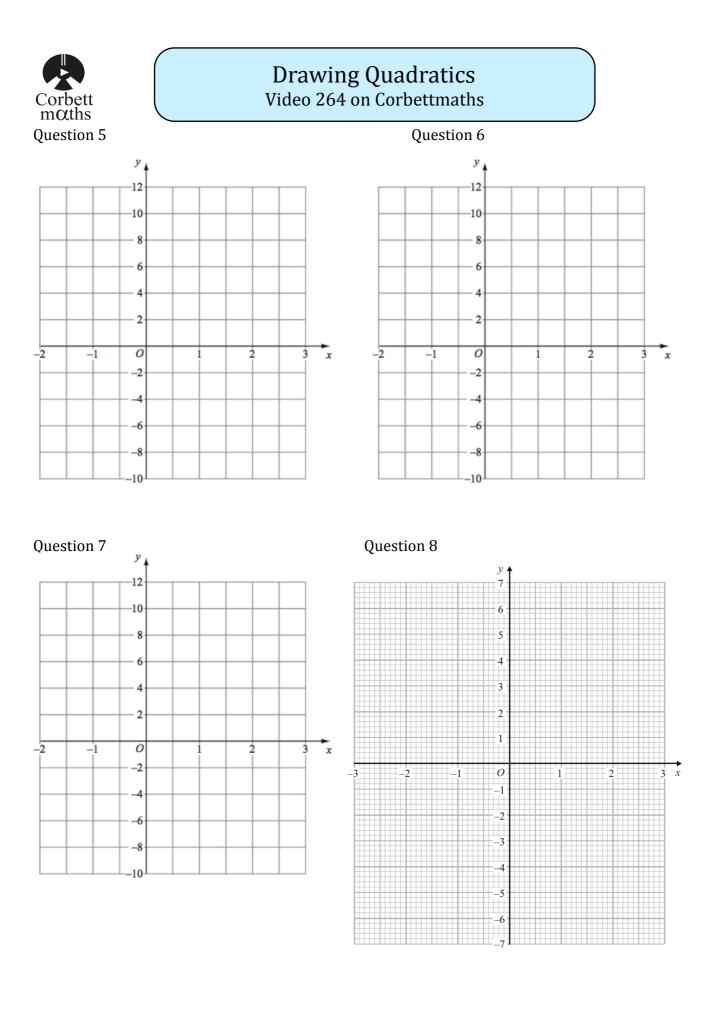


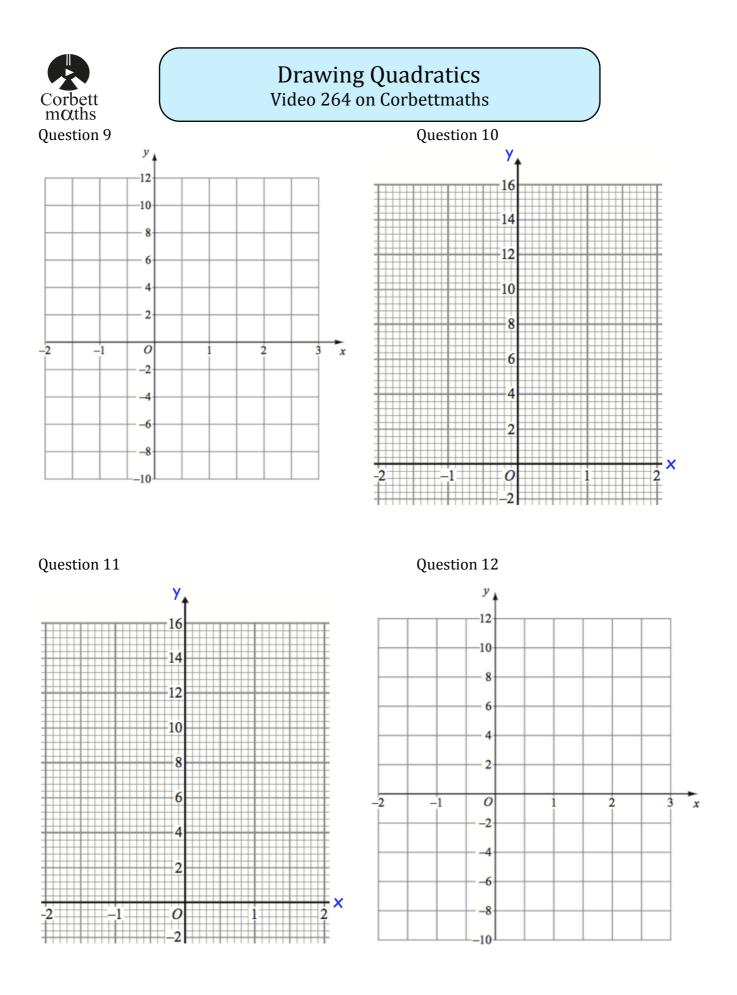


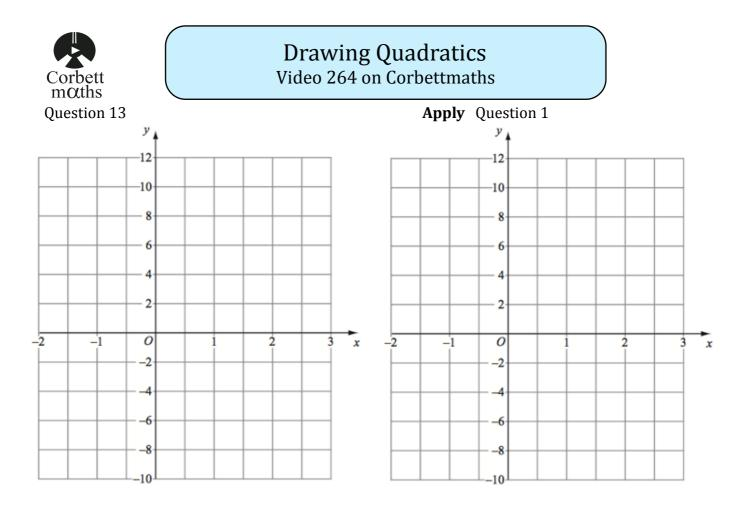


Scan here









### Apply Question 2

