WALT work on time graphs

Success Criteria I know

- Each time when a traveller stops a line stops an upward or downward journey and creates a flat line.
- There can be two people starting from two different parts.

Video to introduce

- 1. Read each question carefully before you begin answering it.
- 2. Don't spend too long on one question.
- 3. Attempt every question.
- 4. Check your answers seem right.
- 5. Always show your workings

Questions from next page

Edward drove 80 miles from his home to London.
He stopped and visited his friend Nicola on the way.

Here is the distance-time graph for the journey.



(a) How far was Edward from home when he visited Nicola?

 	miles
	(1)

(b) How long did Edward stop for?

....(1)

2. Ellie cycled from her home to her friend's house. She stayed at her friend's house and then travelled home.



(a) At what time did Ellie leave home?

(1)

(b) How far was Ellie from home while visiting her friend?

.....km

(c) How long did Ellie stay at her friend's house?

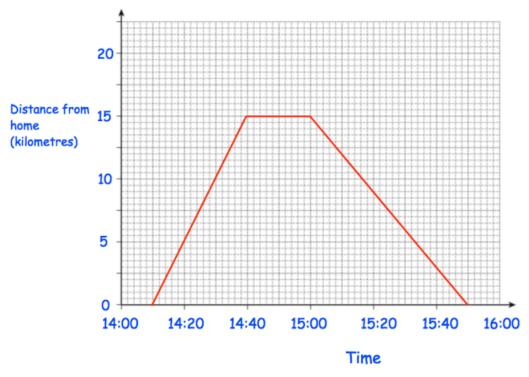
.....minutes

Ellie arrived home at 09:55.

(d) Complete the distance-time graph.

3. Joseph travelled from his home to his friend's house 15 km away. Joseph stayed for some time and then returns home.

Here is the distance-time graph



(a) At wh	at time	did J	loseph	leave	home?	2
----	---------	---------	-------	--------	-------	-------	---

•	•	•	•	•	•	•	•	•	•	•	•	•	•	•	•	•	•		•	
																	(1		١

(b) How far was Joseph from home at 14:30?

												k	r	ľ
												(1	,

(c) How long did Joseph spend at his friend's house?

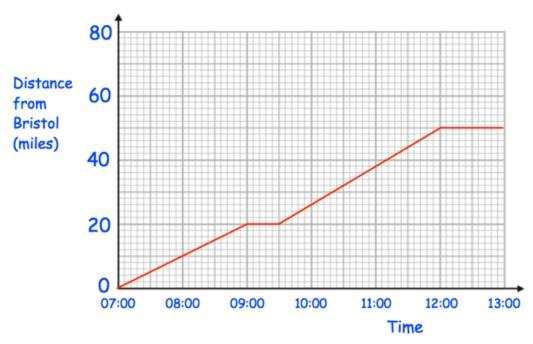
 	 	 	 	.minutes	
				(1)	

(d) How far did Joseph travel in total?

													k	r	ĭ
													1	1	ľ

- -----

Anne cycles from Bristol to Salisbury.
The diagram shows the distance-time graph of her journey.



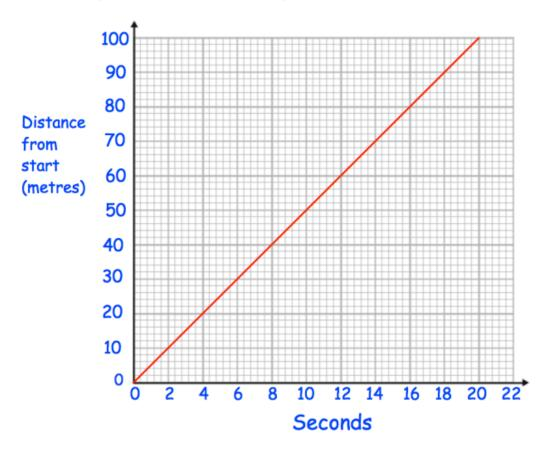
(a) How far from Bristol is Anne at 08:00?

		(1)
(b)	Describe what is happening between 09:00 and 09:30	

(c) Work out Anne's speed for the first two hours of her journey

 miles	per	hour
		(2)

Henry takes place in a 100 metre race.
The diagram shows the distance-time graph of his race.



(a) How long did it take Henry to run 100 m	netres
---	--------

.....seconds (1)

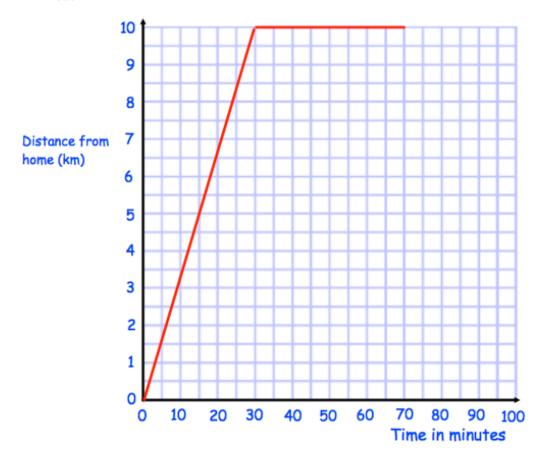
(b) What is Henry's average speed over the race

.....metres per second (2)

Helen completes the race in 16 seconds.

(c) Show this on the distance-time graph.

6. Here is part of a travel graph of Andrew's journey from his home to the gym and back.



(a) Work out Andrew's speed for the first 30 minutes of his journey.

													ł	(n	n	/	n
																(2)

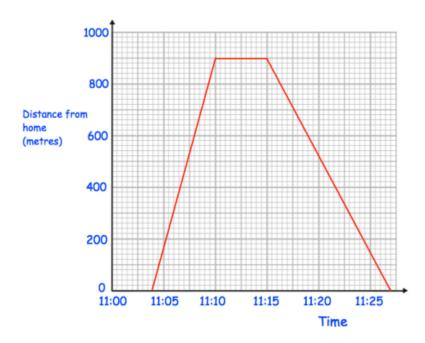
Andrew spends 40 minutes at the gym. He then travels back to his home at 40 km/h.

(b) Complete the travel graph.

(2)

Rebecca rollerbladed from her home to the playground.
Rebecca rested in the playground for some time.
She then rollerbladed home.

Here is a distance-time graph of Rebecca's journey.



(a) How long did it Rebecca take to rollerblade from her home to the playground?

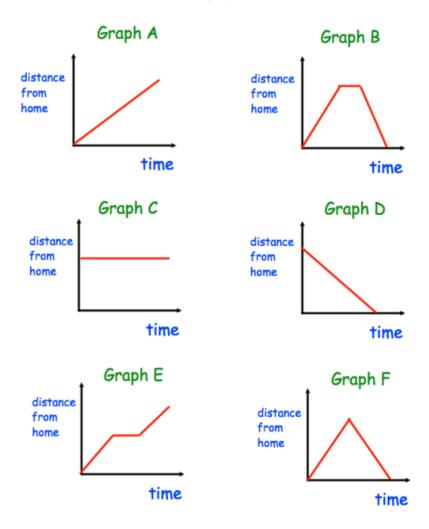
.....minutes

(b) How long did Rebecca spend resting at the park?

.....minutes

(c) Was Rebecca's speed travelling home, faster or slower than travelling to the park? Explain your answer.

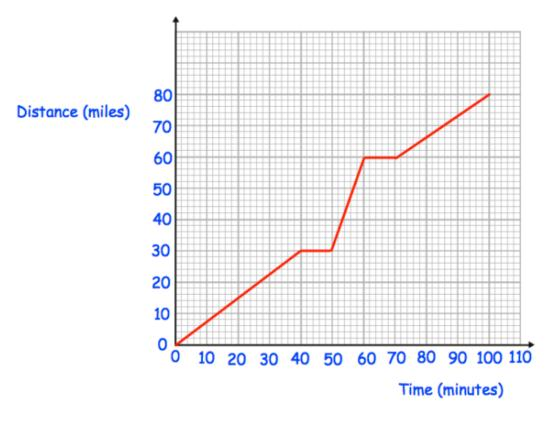
8. Shown below are six distance-time graphs



Each sentence in the table describes one of the graphs. Write the letter of the correct graph next to each sentence.

Mr.Jones travels to work and immediately returns	F						
Mr.Jones leaves work and travels home at a steady speed							
Mr.Jones leaves home and travels to work at a steady speed							
Mr.Jones stays at work							
Mr.Jones travels to work, stays there for some time and then returns home							
Mr.Jones leaves home and travels to work, stopping at the shop on the way							

9. Here is a distance-time graph for a train journey



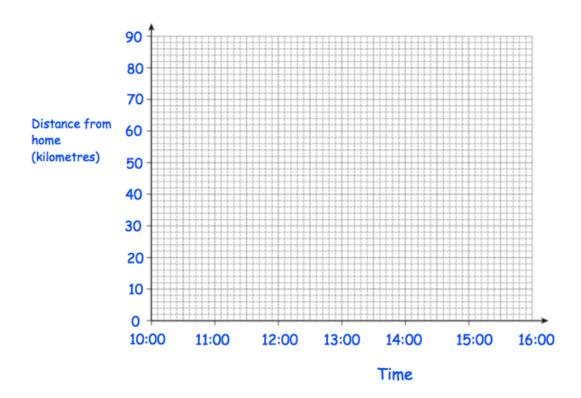
(a) Calculate the speed of the train on the last section of the journey, from 70 to 100 minutes.

	miles per nour (2)
(b) Circle the part of the journe	y that the train travels fastest.
	(1)
(c) Explain your answer	
	(1)

Bethany drove to a family meal and then back home.
The meal was at a restaurant that is 70 kilometres from her home.

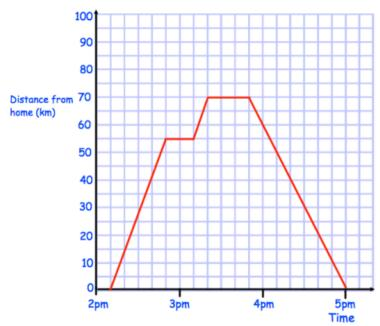
Bethany left home at 10:00 and arrived at the restaurant at 11:30. She stayed at the family meal for 2 hours. Bethany then drove home at a speed of 35 kilometres per hour.

Show this information on the distance-time graph.



(3)

Roy visited his aunt and then returned home.
The distance-time graph shows information about Roy's journey.



(a) Write down the time that Roy started his journey
(1)
At 2:50pm Roy stopped for a rest.
(b) How many minutes was this rest?
minutes
Roy stayed with his aunt for 30 minutes and then returned home.

noy stayed with his aunt for 30 minutes and then returned nome

(c) Work out Roy's average speed on the journey home.

			 								ŀ	<	n	n	/ł	1
														(2)

(c) Work out the total distance travelled by Roy

.....kilometres

(2)

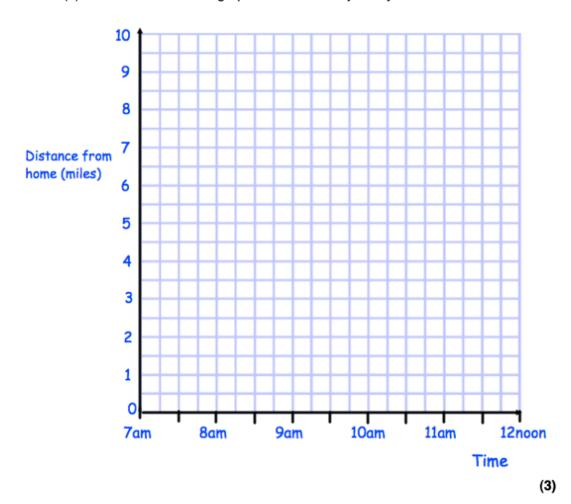
12. Orla leaves home at 7am

She walks at a speed of 4 miles per hour for 90 minutes.

She stops for half an hour.

Orla then walks home and arrives at 11am.

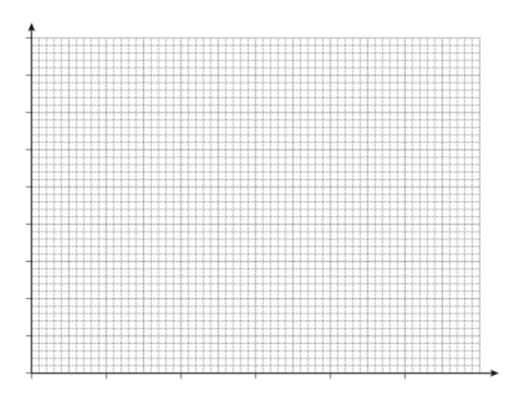
(a) Draw a distance-time graph to show Orla's journey.



(b) What is Orla's average speed on the return part of her walk?

miles pe	r hour
	(2)

Teddy leaves home at 13:00
He drives at an average speed of 60km/h for 2½ hours
Teddy stops for 30 minutes.
He then drives home at an average speed of 50km/h



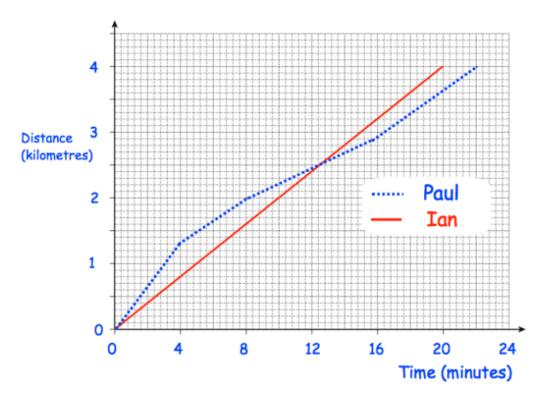
(a) Show this information on a distance-time graph.

(4)

(b) A film starts at 18:45

Does Teddy get home in Explain your answer.	time for the start?	

14. Ian and Paul took part in a 4 kilometre race.



lan ran the race at a steady speed.

(a)	What was	lan's	average	speed?
-----	----------	-------	---------	--------

	 	 	.km/h
			(2)

(b) At what time were both boys level?

.....minutes

(c) Who won the race? By how much?